

PREFERRED
Semi-Automatic Filling Machine
V-Series

Industry Solutions Since 1949

Semi-Automatic Volumetric Filling and Closing Machine for 1/2 Pints to Gallons

The SA-10401 is a semi automatic volumetric filler and closer, for filling open top 1/2 pint to gallon containers, from the top. Placing a can under the nozzle begins the fill cycle by contacting the No-Can-No-Fill button. After filling, the container is advanced by the conveyor to a position between the nozzle and the closer. An operator places a lid on the stationary can. When the container has been automatically advanced under the closer and another cycle started, the closer extends, sealing the container.

FEATURES

- Six position turret for changing between volumes
- Stainless Steel measuring cylinder provides durability
- Dispenses in a single stroke for fast fills
- Pint to 1 gallon closing press
- Throttle valve for controlling product flow to the nozzle
- Air operated



Model: SA-10401



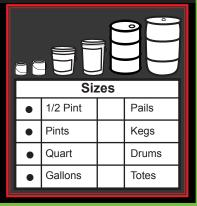


Ideal Manufacturing & Sales Corp. 4607 Dovetail Drive • Madison, WI 53704 Toll Free: (800) 383-1128 • Local: (608) 241-1118

www.ideal-pak.com

May be covered by one or more of the following U.S. Patents: #5,505,233, #5,823,406, #6,148,877, #6,595,250







Semi-Automatic Filling Machine

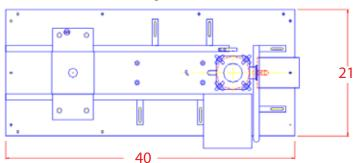
V-Series

Industry Solutions Since 1949

Machine Specifications		
Electrical	None	
Air	15 SCFM @ 80 PSI (clean dry air)	
Container Size	1/2 Pint to gallon open top	
Speed*	1/2 Pint/Pint	15 – 20 cpm
	Quart	15 – 20 cpm
	Gallon	10 – 15 cpm
Accuracy**	± .25% by volume	

^{*}Fill rates will vary depending on container size, container shape, fill opening, accuracy required, product supply, as well as individual product characteristics.

Top View

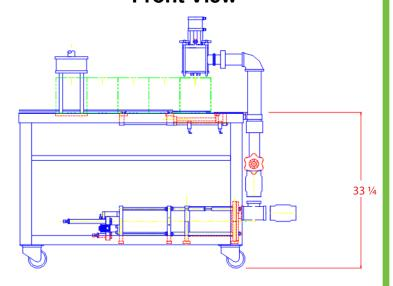


Since we confinuously strive to improve our products, we reserve the right to make changes and modifications without notice.

OPTIONS

- Several nozzle configurations including capillary, plug, cone and probe
- Flush attachments connect to nozzle for enclosed cleaning
- Fill tub
- · Constant level device
- Glycol pump
- Coders
- Lid placers

Front View





4607 Dovetail Drive Madison, WI 53704 Telephone: 608-241-1118 Toll-Free: 800-383-1128 Fax: 608-241-4448

E-mail: sales@ideal-pak.com Website: www.ideal-pak.com



^{**}A consistent head pressure in the tank this machine will draw from, will help keep the fills accurate.