

Industry Solutions Since 1949



Net Weight Filling Machine for 1/2 Pint to Pails

Shown with Plug Nozzle and Optional Hand Capper

FEATURES

- Fill by Weight
- Top Fill / Extended Plug Fill
- Metal or Plastic Containers
- Rice Lake Weight Controller
- Heavy-duty Casters with locks for portability
- Touch Pad HMI
- Rigid Steel Frame Construction
- Rollers on Scale

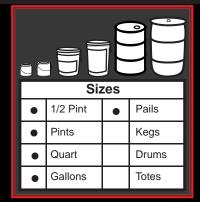




May be covered by one or more of the following U.S. Patents: #5,505,233, #5,823,406, #6,148,877, #6,595,250



Ideal Manufacturing & Sales Corp. 4607 Dovetail Drive • Madison, WI 53704 Toll Free: (800) 383-1128 • Local: (608) 241-1118 www.ideal-pak.com





Industry Solutions Since 1949

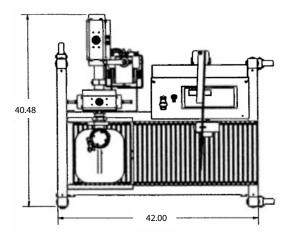


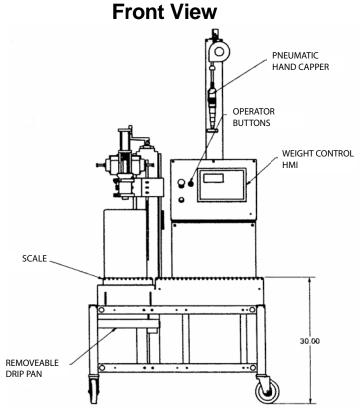
Machine Specifications	
Electrical	110 VAC, 1Ø, 60HZ
Air (per head)	5 CFM @ 80 PSI (Clean Dry Air)
Speed *	1 Head
1/2 Pint - 1 Gallon	3-6 cpm
5-6 Gallon	2-3 cpm
Accuracy: To Within ± .10 lbs	
*Fill rates will vary depending on container size, container shape, fill opening, accuracy required, product supply, as well as individual product	

characteristics and operation mode.

Since we continuously strive to improve our products, we reserve the right to make changes and modifications without notice.

Top View







NELIPAK

DIVISION

4607 Dovetail Drive Madison, WI 53704 Telephone: 608-241-1118 Toll-Free: 800-383-1128 Fax: 608-241-4448 E-mail: sales@ideal-pak.com Website: www.ideal-pak.com

OPTIONS

- Additional Product Contact Parts
- Product Contact Parts Mounted on Fill Cart
- Additional Fill Carts (up to 2 heads)
- Gravity Roller Conveyors
- Top & Bottom Up Filling
- Sanitary Product Contact Parts
- DFS[™] Upgrade (Limited Nozzles)
- Nitrogen Purge Controls
- Purgeable Instrument Bezel
- Type X NFPA 496 Control Module
- Hand Capper
- Air Diaphram Pump Control
- Remote air operated Flush Control Box for Filling Module
- Flush Trough for Remote Cleaning
- Lagable Level Pads
- Recommended Spare Parts Package

